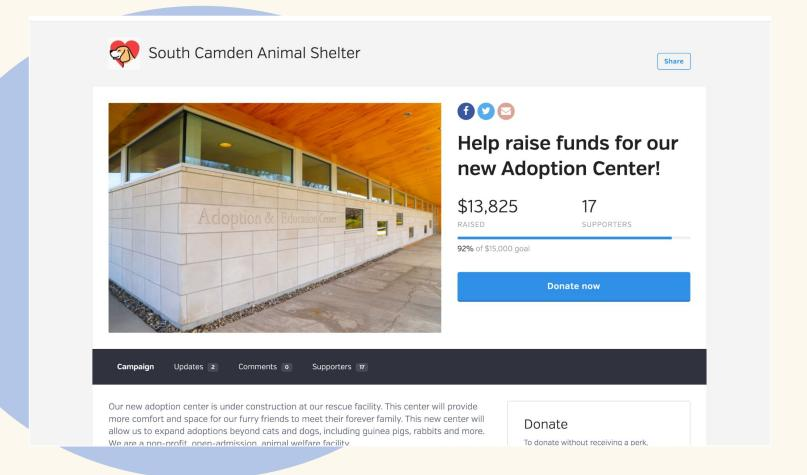
3 Step Crowdfunding Guide

betterworld

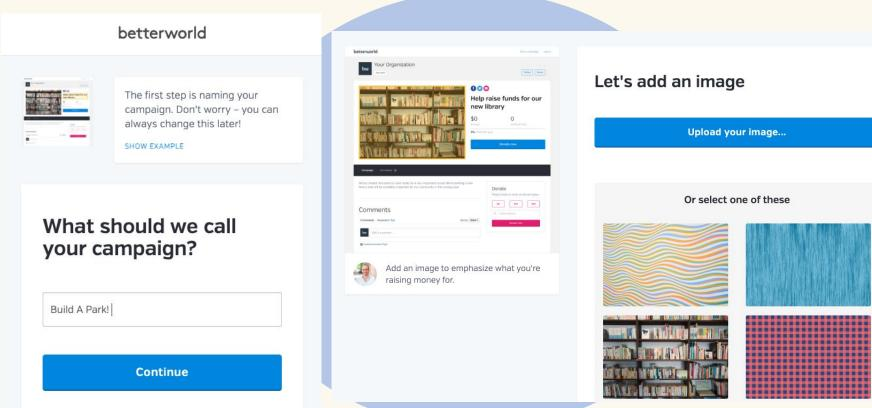
This guide will show you exactly how to set up all the parts of a Crowdfunding campaign on BetterWorld!





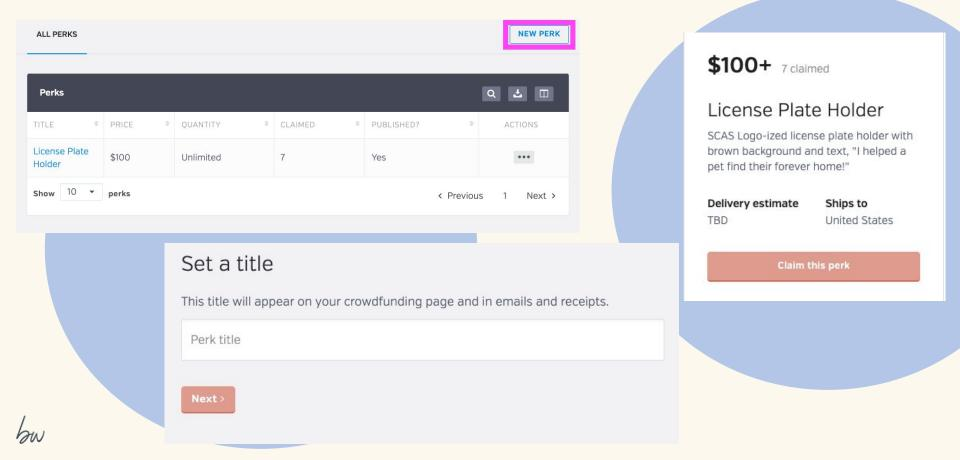
Step 1: Follow the guided Crowdfunding donation campaign set-up in your dashboard. BetterWorld's tools are ready to use as soon as you sign up. All you need to do is plug in your campaign details to start

raising funds!





Step 2. Considering adding perks to incentivize your donors to increase their giving amount. Select **Perk** on the left side menu in your campaign dashboard and follow the prompts to add all the details required.



Step 3. The **Settings** area of your dashboard will allow you to put the finishing touches on your campaign like add a campaign end date, set donation amounts ect. Then you are ready to make the page Public & share the link! That's It!

