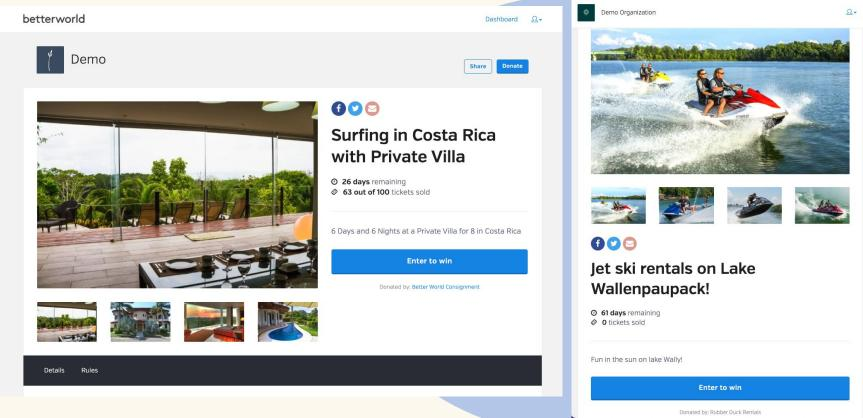
3 Step Giveaway Guide

betterworld

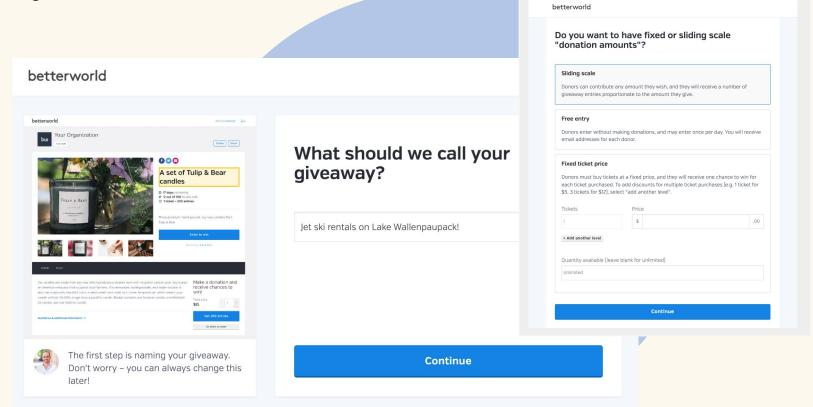
Giveaways are easy to set up and can help your organization start raising funds in minutes! Follow our 3 step guide to get started and start raising funds today!





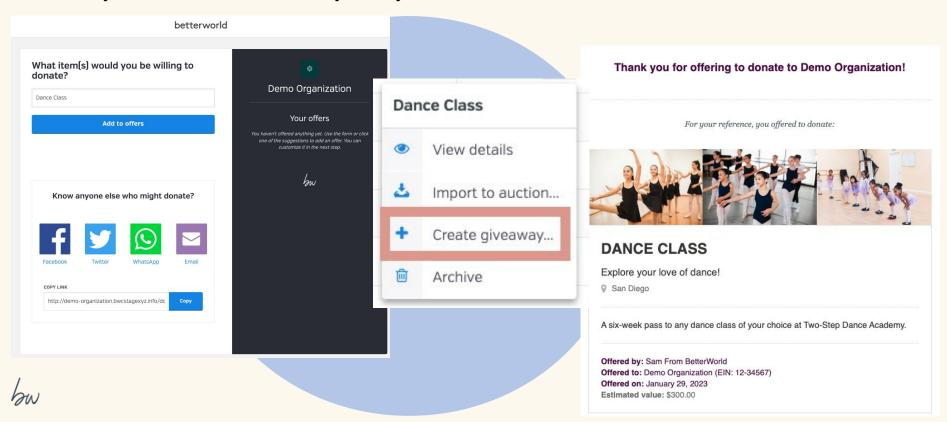
Step 1: Follow the guided Giveaway set-up in your dashboard. BetterWorld's tools are ready to use as soon as you sign up. All you need to do is plug in your Giveaways details to

start raising funds!

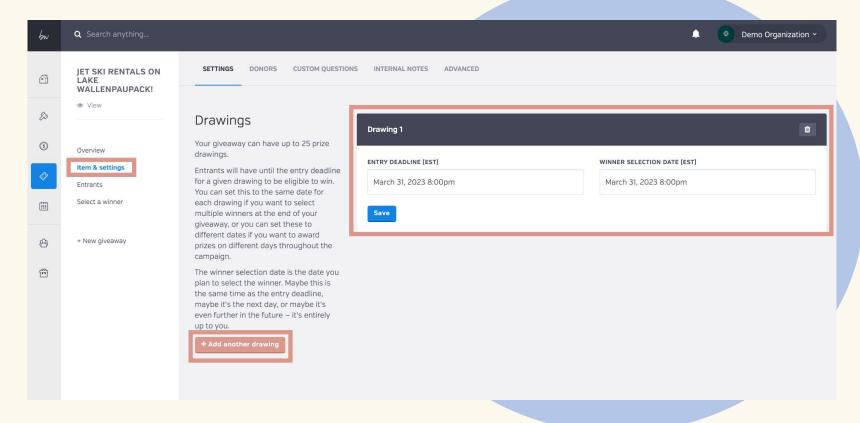




Don't have an item to start your fundraiser with? Use our built-in item donation form to collect item donation easily from your community. Once a donor submits their form they will be sent a donation receipt with your organizations tax I.D number on it. With a click of a button you can start a Giveaway with your donated item!



Step 2: Add a deadline to enter and a winner selection date on the Item & Settings page of your dashboard. You can add multiple drawings if you would like to select multiple winners.





Step 3: Publish & Share! Your ready to set your Giveaway to public so donors can enter to win. Copy your Giveaway link or share it directly on social media and via email!

